Information in an Autobiography

Information must be true.



For example, If you are 3 years old, you should say you are 3 and not 4!

Information must be on topic.



For example, If your timeline is about playing sports, every event should be about the sports you played.

Information must be in order.





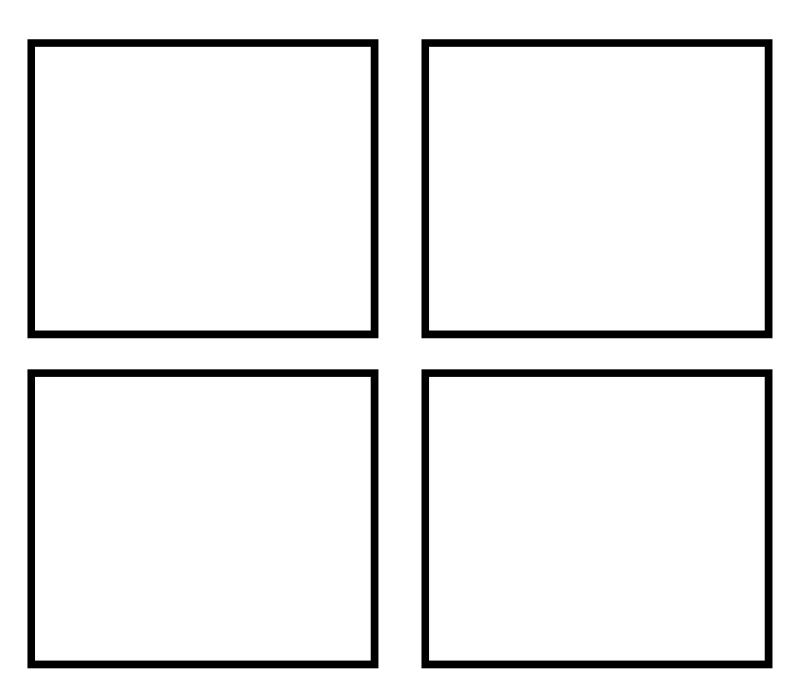


For example, If you learned to swim and then learned to drive, you should write about learning to swim first and then learning to drive.



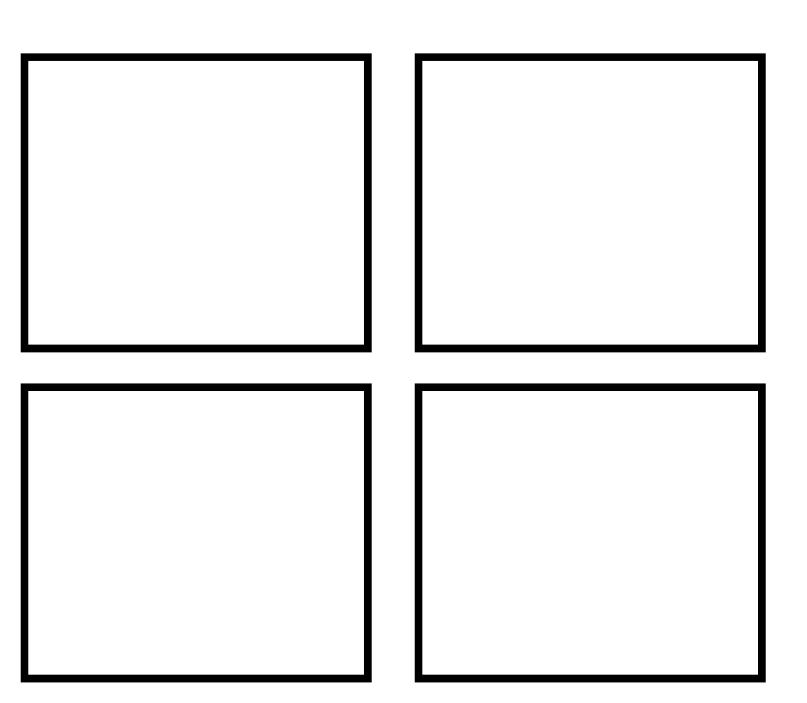
Making a Timeline

Step 1: Brainstorm important events from your life. Write or draw 8 of the events In the boxes below.





Making a Timeline

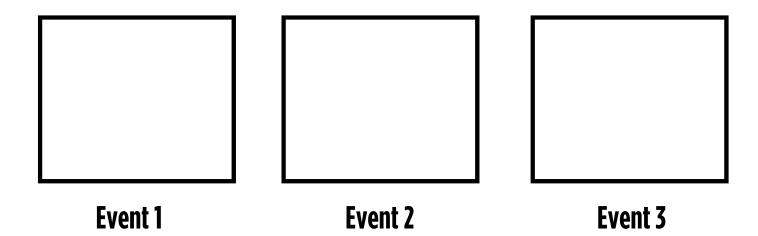




Making a Timeline

Step 2: Circle 3 of the events in the boxes that you want to put in your timeline.

Step 3: Write the names of the 3 events you chose in the boxes below. Make sure they are in order.



3-Dimensional Items







My Timeline Writing

Event 1			
When I was	,l	 	
I felt			·
Event 2			
When I was	,l		
l felt			
Event 3			
When I was	,l		 ·
l felt		 	

